

## Quick Installation Guide

1 × Power Cord

Take WI-PS518G as an example

WI-PS205(V2) | WI-PS210(V2) | WI-PS210G(V2) WI-PS518G(V3) | WI-PS526G(V2)

عقاصصصصصقة:

www. wireless-tek. com

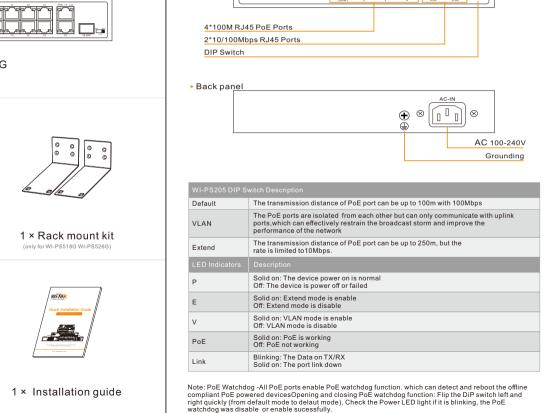
## 1 × Wall mount kit (Only for WI-PS205 WI-PS210 WI-PS210G)

## 1 × Rack mount kit (only for WI-PS518G WI-PS526G)

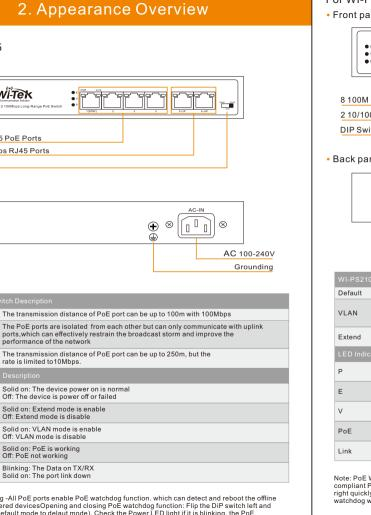
1. Package Contents

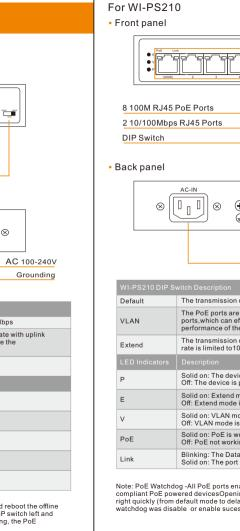
1 × WI-PS518G

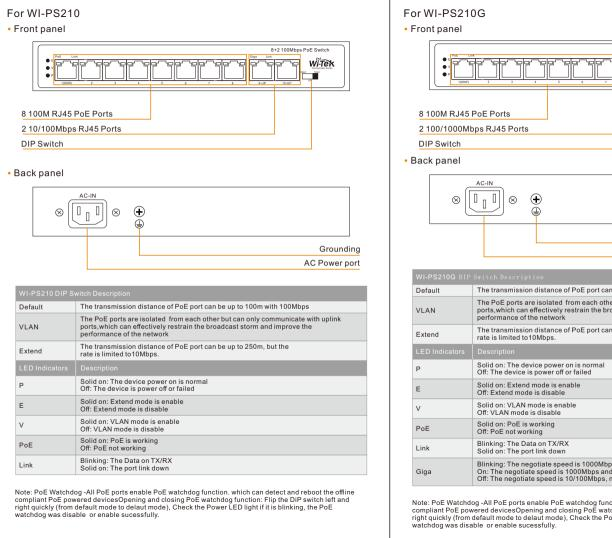
است المبط المبطوع المساوع المساوع المساوع المساوع المبطوع المب

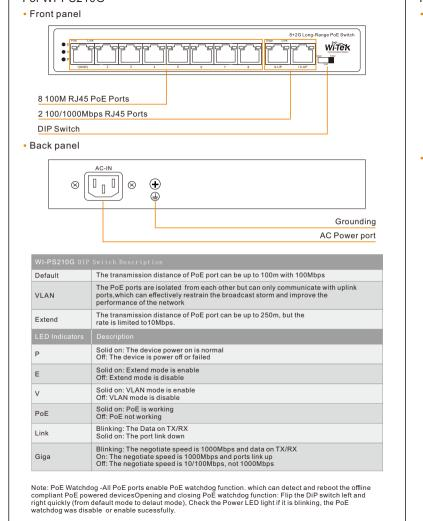


For WI-PS20









```
For WI-PS518G
                                      16 100M RJ45 PoE Ports
    1 100/1000Mbps RJ45 Port
      1 100/1000Mbps Combo
    DIP Switch

    Back panel

                                                                                 AC Power port
                     The transmission distance of PoE port can be up to 100m with 100Mbps
                     The PoE ports are isolated from each other but can only communicate with uplink
                   ports, which can effectively restrain the broadcast storm and improve the
                    performance of the network
                     The transmission distance of PoE port can be up to 250m, but the
                    rate is limited to 10 Mbps
                     Solid on: The device power on is normal
                       ff: The device is power off or failed
                     Solid on: Extend mode is enable
                    Off: Extend mode is disable
                     Solid on: PoE is working
                    Off: PoE not working
                    Blinking: The Data on TX/RX
                    Solid on: The port link down
                    Blinking: The negotiate speed is 1000Mbps and data on TX/RX
                     On: The negotiate speed is 1000Mbps and ports link up
                   Off: The negotiate speed is 10/100Mbps, not 1000Mbps
    Note: PoE Watchdog -All PoE ports enable PoE watchdog function, which can detect and reboot the offli
    compliant PoE powered devicesOpening and closing PoE watchdog function: Flip the DiP switch left and
    right quickly (from default mode to delaut mode), Check the Power LED light if it is blinking, the PoE
    watchdog was disable or enable sucessfully
```

```
DIP Switch
22 100M RJ45 PoE Ports
2 100/1000Mbps RJ45 Port
2 100/1000Mbps Combo
                                                                                AC Power port
                   The transmission distance of PoE port can be up to 100m with 100Mbps
                  The PoE ports are isolated from each other but can only communicate with uplink
                ports, which can effectively restrain the broadcast storm and improve the
                  performance of the network
                  The transmission distance of PoE port can be up to 250m, but the
                   rate is limited to 10 Mbps
                   Solid on: The device power on is normal
                   Off: The device is power off or failed
                   Solid on: Extend mode is enab
                   Off: Extend mode is disable
                   Solid on: VLAN mode is enable
                   Off: VLAN mode is disable
                  Solid on: PoE is working
                  Off: PoE not working
                   Blinking: The Data on TX/R
                   Solid on: The port link down
                  Blinking: The negotiate speed is 100Mbps and data on TX/RX
10/100M
                On: The negotiate speed is 100Mbps and ports link up
                  Off: The negotiate speed is 10Mbps, not 100Mbps
Note: PoE Watchdog -All PoE ports enable PoE watchdog function, which can detect and reboot the offline
 ompliant PoE powered devicesOpening and closing PoE watchdog function: Flip the DiP switch left and
right quickly (from default mode to delaut mode), Check the Power LED light if it is blinking, the PoE
 vatchdog was disable or enable sucessfully.
```

For WI-PS526G

3. Installation Wall-mount installation(WI-PS205 WI-PS210 WI-PS210G) Rack Installation(WI-PS518G WI-PS526G)

Warranty Card Product Model I **Dealer Signature** • If the product defects within three months after purchase, we will provide you a new product of the same model. • If the product defects within the three-year warranty period, we will provide the professional maintenance service. • Proof of purchase and a complete product serial number are required to receive any services guaranteed as part of the limited warranty. Any other defects that are not caused by workmanship or product quality, such as natural disasters, water damage, extreme thermal or environmental conditions, sticker damaged, warranty card losing will disqualify the product from limited warranty.











Company Website Cloud Management

Technical Support Wireless-Tek Technology Limited Address: Biaofan Technology Building 402, Bao'an street, Baoan District, Shenzhen City, Guangdong, China Website:www.wireless-tek.com Tel:86-0755-32811290 Email:sales@wireless-tek.com

Technical Support:tech@wireless-tek.co





